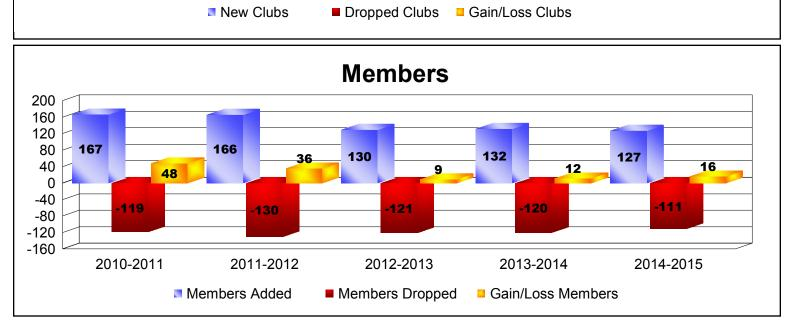
District 111WR

0.4

0

2010-2011

Year	New Clubs	Dropped Clubs	Gain/ Loss Clubs	New Members	Charter Members	Reinstate Members	Transfer Members	Total Member Added	Total Members Dropped	Gain/ Loss Members
2010-2011	2	0	2	111	52	2	2	167	-119	48
2011-2012	2	0	2	100	57	0	9	166	-130	36
2012-2013	0	0	0	123	0	0	7	130	-121	9
2013-2014	0	0	0	125	0	1	6	132	-120	12
2014-2015	0	0	0	119	0	0	8	127	-111	16
Average	1	0	1	116	22	1	6	144	-120	24
Clubs										
2 1.6 1.2 0.8	2	2	2	2						



0 0 0

2012-2013

0

2011-2012

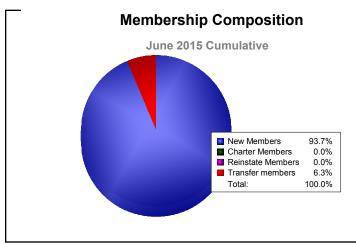
0 0 0

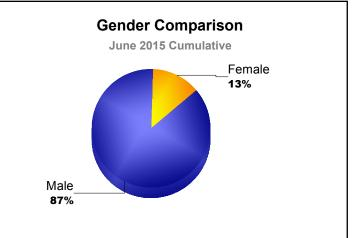
2013-2014

0

0___0

2014-2015





MBR0065